Thermo Scientific AquaSensors DataStick measurement system for universal plug & play

Thermo Scientific AquaSensors DataStick

AquaChlor Free Chlorine Sensor and Monitoring System



- Reagent-free amperometric design
- Compliant with EPA Method 334.0 for online drinking water monitoring
- Manual or Automatic pH compensation
- Temperature compensated
- Pre-calibrated, Plug & Play Sensors
- Rugged Teflon membrane in replaceable sensor cap
- Remote measurement, calibration, configuration and diagnostics
- Convenient turn-key AquaChlor monitoring system for optimal performance

This free chlorine sensor will measure accurately in clean water processes between 4 and 9 pH. Best performance is achieved when used in applications where process pH, temperature, flow and pressure are stable.

When used with the Thermo Scientific AV38 Local Display/Controller and a pH DataStick sensor, measured hypochlorous acid (HOCI) and hypochlorite ion (OCI-) concentrations can be used to determine free chlorine levels present.



Markets/Applications

- Monitor sanitized

- Monitor sterilization

Reverse osmosis/ultrapure water

process water

of glassware

- Chlorine damages

filter membranes

- Production & distribution

Drinking water

Food & beverage

•

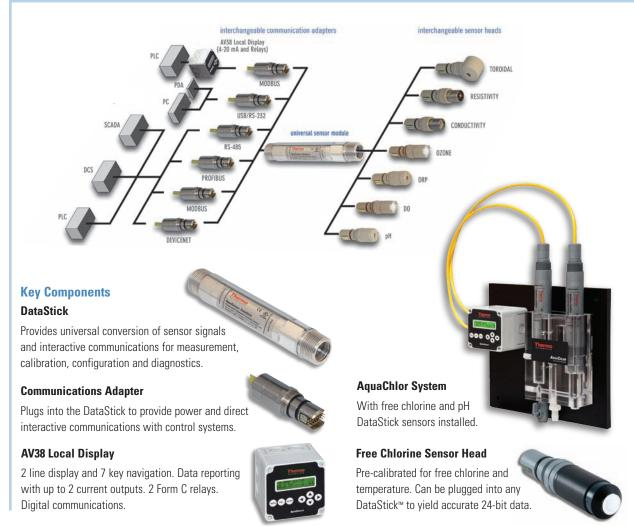
Engineering Specifications

- 1. The free chlorine measurement system shall employ the amperometric measurement technique, using a gold cathode and silver anode.
- The sensor shall have hex-shaped wrench flats to facilitate mounting, and shall continuously measure hypochlorous acid (HOCI) and temperature in water to determine free chlorine concentration. When combined with pH measurements the sensor shall also determine total free chlorine concentration.
- The free chlorine sensor and packaged monitoring system shall be compliant with EPA Method 334.0 for online chlorine monitoring in drinking water applications.
- The sensor shall sample continuously at a user-regulated flow rate between 200 and 250 mL per minute, and automatically pH compensate over process solutions between 4.0 and 9.0 pH.
- 5. The system shall be a reagent-free design, requiring no additional buffers or indicators for free chlorine measurement.
- 6 The system shall display from 0-10 ppm on an LCD display with backlighting.
- 7. The minimum detection limit for free chlorine shall be 0.03 ppm.


Thermo Scientific DataStick Analytical System

- The accuracy shall be within 3% of the measured sample from pH 4.0 to 7.2 (constant value) and within 10% of the measured sample up to pH 9.0 (constant value).
- _____

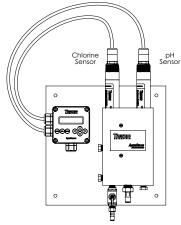
- 9. The sensor shall have an integral temperature sensor to measure temperature independently.
- 10. The analyzer shall automatically compensate for sample temperature that shall be between 0° and 45 °C.
- The calibration method for the free chlorine sensor or system shall be with an approved laboratory method.
- 12. The local display/controller enclosure shall be rated at NEMA 4X.
- 13. The sensor shall have a built-in pre-amplifier, universal signal conditioning electronics, universal engineering units conversion, and interactive communications with a host computer or display interface using one of several protocols including Modbus® RTU, DeviceNet Profibus, USB, CANopen or Ethernet IP.
- 14. The system shall have two isolated 4-20 mA analog outputs that can represent the measured free chlorine as well as measured pH (if pH sensor is also used). Temperature may also be assigned to one of these outputs.
- 15. The system shall have two available relays that can be selected to operate as a control, alarm, or timer relay.
- 16. The Thermo Scientific AquaChlor[™] System shall be AquaSensors Model AQC-series with Free Chlorine DataStick and optional pH DataStick.



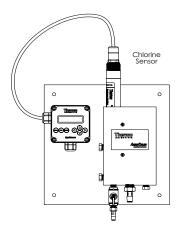
Thermo Scientific AquaSensors Free Chlorine DataStick



Provides universal conversion of sensor signals and interactive communications for measurement, calibration, configuration and diagnostics. Mounting adapters, junction boxes and recharge kits are available.



AquaChlor System with free chlorine and pH DataStick sensors installed.



Specifications Measurement Measurement Range: 0 to 10 ppm System Resolution: 0.01 ppm Performance Minimum Detection Limit: 0.03 ppm Accuracy: ±3% of measured sample (at constant pH 4.0 to 7.2) ±10% of measured sample (at constant pH up to 9.0) Step Response Time: 90% in 90 seconds Operational Temperature Range: 0 °C to 45 °C Environment (32 °F to 113 °F) Maximum Pressure: 15 psig @ 45 °C Sample Flow Rate in Chamber: 200 to 250 mL/min **Free Chlorine** When chlorine and pH DataSticks are connected to Operation the AV38 local display, HOCI and OCI⁻ dissociation curves are pH compensated and used to calculate free chlorine present. A stable pH value can also be entered manually. Voltage Range: 10 to 30 VDC **DC** Power Requirements Maximum Power: 200 mW (option) Typical Power: 120 mW **AC Power** Voltage Range: 90 to 240 VAC Requirements 50/60 Hz; 4 Watts (option) Construction Process Electrodes: Gold cathode, silver anode Membrane: Teflon® **O-rings:** Viton® Flow Chamber: Acrylic Sensor Head Material: Noryl® DataStick Material: CPVC Weight: 1.2 lbs **Units of Measure** Measurement units: ppm Temperature Units: °C, °F **Calibration[‡]** Sample: 1 point Zero: 1 point Temperature: 1 point **Other Configuration** Sensor Filter: 0 to 100 seconds Options Temperature Filter: 0 to 100 seconds **Approvals** Immunity & Emissions: CE Certified 89/336/EEC: CISPER 11, EN61000 (-4-2,-4-3,-4-4,-4-6, 4-8) and Ratings Safety: cULus Listed: 367G E303570 Hazardous Locations: Haz Loc Class 1, Division 2,

Groups A, B, C, D. Max Ambient 50 °C

[‡] Note: Precalibrated at the factory

AquaChlor System with free chlorine DataStick sensor only.

Thermo Scientific AquaSensors Free Chlorine DataStick and AquaChlor Monitoring System

Global support — with experience that comes from supporting our customers for over 35 years throughout the world, our water quality specialists and customer support teams offer a quick, thorough and professional response to any problem encountered.

AquaChlor Free Chlorine Systems

Part No.	Description
AQC-d-x-y-z	AquaChlor Systems
optional pH sensor heads	ent system with precalibrated chlorine and s, integrated temperature compensation with flow sample chamber, mounting plate and
Display Configuration (d)	1 = Integral mount 2 = Remote mount with 20 ft cable
AV38 Display Configuration (x)	A = 1 current output; 24 VDC power B = 2 current, 2 relays; 24 VDC power C = 2 current, 2 relays; 100 to 240 VAC power
AV38 Host Communications (y)	0 = None 4 = Modbus RTU (RS-485) 5 = DeviceNet 6 = CANopen 7 = EtherNet IP, Modbus/TCP, TCP/IP
pH Compensation (z)	A = Manual B = Automatic (with active pH sensor)
Part No.	Description
	Recommended AquaChlor Systems
Below are examples of p chlorine measurement sy	art numbers for configuring a typical free Istem.
AQC1AOA	AquaChlor System, Integral AV38 with one current output, flow chamber, manual pH, 24 VDC.
AQC1COB	AquaChlor System, Integral AV38 with two current outputs, two relays, flow chamber, automatic pH, 100–240 VAC.

Focus on user benefits — we work closely with you to define your needs, and ensure you are using the monitor in a way that improves your bottom line. For more information, contact your local water quality specialists or visit www.thermoscientific.com/water.

Accessories Ordering Information

Part No.	Description
	Chlorine Electrolyte
RDOK9	Chlorine Electrolyte, 60 mL bottle
	Membrane Caps
DMR09	Chlorine Membrane Cap
SBC01	Storage Cap With Sponge

©2010 Thermo Fisher Scientific Inc. All rights reserved. All trademarks are the property of Thermo Fisher Scientific Inc. and its subsidiaries. ROSS and the COIL tradedress are trademarks of Thermo Fisher Scientific Inc. US Patent 6,793,787.



Process Water Instruments North America

166 Cummings Center Beverly, MA 01915 USA Toll Free: 1-800-225-1480 Tel: 1-978-232-6000 info.water@thermo.com Netherlands Tel: (31) 033-2463887 info.water.uk@thermo.com

China Tel: (86) 21-68654588 wai.asia@thermofisher.com India Tel: (91) 22-4175-8800 wai.asia@thermofisher.com

Singapore

Tel: (65) 6778-6876

Japan Tel: (81) 045-453-9175 wai.asia@thermofisher.com

wai.asia@thermofisher.com www.thermoscientific.com/water

Ther