Continuous level measurement Ultrasonic transducers

EchoMax XPS

Overview



EchoMax XPS transducers use ultrasonic technology to measure level in a wide range of liquids and solids.

Benefits

- Integral temperature compensation
- Low ringing effect reduces blanking distance
- Optional foam facing for dusty applications
- Self-cleaning and low-maintenance
- Chemically resistant
- Hermetically sealed

Application

XPS transducers can be fully immersed, are resistant to steam and corrosive chemicals, and can be installed without flanges.

The XPS series offers versions for various measuring ranges up to 30 m (100 ft) and up to a max. temperature of 95 °C (203 °F).

During operation, the EchoMax transducers emit acoustic pulses in a narrow beam. The level monitor measures the propagation time between pulse emission and its reflection (echo) to calculate the distance.

Continuous level measurement Ultrasonic transducers

EchoMax XPS

Technical specifications

Input	XPS-10	XPS-15 (standard and F models)	XPS-30
Measuring range	0.3 10 m (1 33 ft)	Standard: 0.3 15 m (1 50 ft) XPS-15F: 0.45 15 m (1.5 50 ft)	0.6 30 m (2 100 ft)
Output			
Frequency	44 kHz	44 kHz	30 kHz
Beam angle	1 <u>2</u> °	6°	6°
Environmental			
Location	Indoors/outdoors		
Ambient temperature	-40 +95 °C (-40 +203 °F)	<u>Standard:</u> -40 +95 °C (-40 +203 °F) <u>XPS-15F:</u> -20 +95 °C (-4 +203 °F)	-40 +95 °C (-40 +203 °F)
Pollution degree	4		
Pressure	8 bar g (120 psi g) <u>Flanged:</u> 0.5 bar g (7.25 psi g)	8 bar g (120 psi g) <u>Flanged:</u> 0.5 bar g (7.25 psi g)	0.5 bar g (7.25 psi g) <u>Flanged:</u> 0.5 bar g (7.25 psi g)
Design			
Weight	0.8 kg (1.8 lb)	1.3 kg (2.8 lb) Flanged: 2 kg (4.4 lb)	4.3 kg (9.5 lb)
Power supply	Operation of transducer only with appr	roved Siemens controllers	
Material	Standard: PVDF Flanged: PVDF with CPVC flange Option: PTFE face with CPVC flange	Standard: PVDF Flanged: PVDF with CPVC flange Option: PTFE face with CPVC flange	Standard: PVDF Flanged: PVDF with CPVC flange Option: PTFE face with CPVC flange
Color	Blue	Standard: Blue XPS-15F: Gray	Blue
Process connection	1" NPT or 1" BSPT	Standard: 1" NPT or 1" BSPT XPS-15F: 1" NPT	1.5" universal thread (NPT or BSPT)
Degree of protection	IP66/68	IP66/68	IP66/68
Cable	2-wire twisted pair/braided and foil shi	elded 0.5 mm² (20 AWG) PVC jacket	
Separation	Max. 365 m (1 200 ft)		
Certificates and approvals	Standard: CE, CSA, FM, ATEX, IECEX	Standard: CE, CSA, FM, ATEX, IECEX XPS-15F: FM Class I, Div. 1, Groups A, B, C, and D, Class II Div. 1, Groups E, F, and G, Class III	CE, CSA, FM, ATEX, IECEX

¹⁾ EMC certificate available on request.

Continuous level measurement Ultrasonic transducers

EchoMax XPS

Selection and Ordering data	Article No.	Sel
EchoMax XPS-10 ultrasonic transducer	7ML1115-	Fur
High-frequency ultrasonic transducer designed for a wide variety of liquid and solid applications, for use with approved controllers. Includes integral	0	Plea cod
temperature sensor. Measuring range: min. 0.3 m, max.10 m		Stai Mea (ma
Click on the Article No. for the online configura- tion in the PIA Life Cycle Portal.		Оре
Mounting thread and facing		Mul
1" NPT [(Taper), ANSI/ASME B1.20.1]	0	Not orde
1" NPT [(Taper), ANSI/ASME B1.20.1] with foam facing ¹⁾	1	All I
1" NPT [(Taper), ANSI/ASME B1,20,1]	2	rang
with PTFE facing ²⁾		pro
R 1" [(BSPT), EN 10226]	3	Acc
R 1" [(BSPT), EN 10226] with foam facing ¹⁾	4	Tag
R 1" [(BSPT), EN 10226] with PTFE facing ²⁾	5	(0.4 sen
Cable length 5 m (16.40 ft)	В	Sub
10 m (32.81 ft)	C	Eas
30 m (98.43 ft)	E	COU
50 m (164.04 ft)	F	Eas
100 m (328.08 ft)	K	1" a
Mounting flange		Eas
None	A	cou
3" ASME, 150 lb, flat faced	С	Eas 1½"
4" ASME, 150 lb, flat faced	D	Uni
6" ASME, 150 lb, flat faced	E .	
8" ASME, 150 lb, flat faced	F	Cha
DN 80, PN 10/16, Type A, flat faced	G	Exte
DN 100, PN 10/16, Type A, flat faced DN 150, PN 10/16, Type A, flat faced	J L	Cha
JIS10K3B Style	M	Exte
JIS10K4B Style	P	Bric
JIS10K6B Style	R	(see
(Note: Flange bolting patterns and facings dimensionally correspond to the applicable		1" N
ASME B16.5 or EN 1092-1, or JIS B 2220 standard.)		1" B
Approvals		Plas
ATEX 2GD Ex mb IIC T4 Gb, Ex tb IIIC T135 °C Db;	3	Plas
IECEX SIR 13.0009X Ex mb IIC T4 Gb, Ex tb IIIC T135 °C Db; FM Class I, Div. 2, Groups A, B, C, D;		Plas
Class II, Div. 1, Groups E, F, G; Class III		rias
CSA Class I, Div. 1, Groups A, B, C, D, Class II, Div. 1, Groups E, F, G, Class III 3)	4	
Div. 1, Gloups E, 1, G, Glass III		

1)	Not	avai	lable	with	flanged	versions	
01							

²⁾ Available with flanged versions only

Selection and Ordering data	Order code
Further designs Please add "-Z" to Article No. and specify Order code(s).	
Stainless steel tag [69 x 50 mm (2.71 x 1.97 inch)]: Measuring point number/ identification (max. 27 characters) specify in plain text	Y15
Operating Instructions	Article No.
Multi-language	A5E43390688
Note: The Operating Instructions should be ordered as a separate line item on the order.	
All literature is available to download for free, in a range of languages, at http://www.siemens.com/processinstrumentation/documentation	
Accessories	
Tag, stainless steel with hole, 12 x 45 mm (0.47 x 1.77 inch), one text line for fastening on sensors	7ML1930-1BJ
Submergence shield kit	7ML1830-1BH
Easy Aimer 2, aluminum, NPT with 3/4" x 1" PVC coupling	7ML1830-1AQ
Easy Aimer 2, aluminum with M20 adapter and 1" and 11/2" BSPT aluminum couplings	7ML1830-1AX
Easy Aimer 304, NPT with 1" stainless steel coupling	7ML1830-1AU
Easy Aimer 304, with M20 adapter and 1" and 1½" BSPT 304 stainless steel couplings	7ML1830-1GN
Universal box bracket, mounting kit	7ML1830-1BK
Channel bracket, wall mount	7ML1830-1BL
Extended channel bracket, wall mount	7ML1830-1BM
Channel bracket, floor mount	7ML1830-1BN
Extended channel bracket, floor mount	7ML1830-1BP
Bridge channel bracket, floor mount (see Mounting Brackets on page 4/186 for more information)	7ML1830-1BQ
1" NPT locknut, plastic	7ML1830-1DS
1" BSPT locknut, plastic	7ML1830-1DR
Plastic adapter 1" BSP - 20 mm	7ML1830-1EA
Plastic adapter 1" NPT	7ML1930-1FX
Plastic adapter 1" NPT/M20	7ML1830-1EF

³⁾ Valid with mounting thread and facing options 0 ... 2 only

Continuous level measurement Ultrasonic transducers

EchoMax XPS

Selection and Ordering data	Articl	e No.	Selection and Ordering data	Order code
EchoMax XPS-15 ultrasonic transducer High-frequency ultrasonic transducer designed for a wide variety of liquid and solid applications, for use with approved controllers. Includes integral	7ML1		Further designs Please add "-Z" to Article No. and specify Order code(s).	
temperature sensor. Measuring range: min. 0.3 m, max. 15 m			Stainless steel tag [69 x 50 mm (2.71 x 1.97 inch)]: Measuring point number/ identification (max. 27 characters) specify in plain text	Y15
Click on the Article No. for the online configura- tion in the PIA Life Cycle Portal.			Operating Instructions	Article No.
Mounting thread and facing			Multi-language	A5E43390688
1" NPT [(Taper), ANSI/ASME B1.20.1] 1" NPT [(Taper), ANSI/ASME B1.20.1] with foam facing ¹⁾	0		Note: The Operating Instructions should be ordered as a separate line item on the order.	
1* NPT [(Taper), ANSI/ASME B1.20.1] with PTFE facing ²⁾ R 1* [(BSPT), EN 10226]	3		All literature is available to download for free, in a range of languages, at http://www.siemens.com/processinstrumentation/documentation	
R 1" (BSPT), EN 10226 with foam facing 1)	4		Accessories	
R 1" [(BSPT), EN 10226] with PTFE facing ²) Cable length 5 m (16.40 ft)	5 B		Tag, stainless steel with hole, 12 x 45 mm (0.47 x 1.77 inch), one text line for fastening on sensors	7ML1930-1BJ
10 m (32.81 ft)	С		Submergence shield kit	7ML1830-1BJ
30 m (98.43 ft) 50 m (164.04 ft)	E F		Universal box bracket, mounting kit	7ML1830-1BK
100 m (328.08 ft)	K		Channel bracket, wall mount	7ML1830-1BL
Mounting flange			Extended channel bracket, wall mount	7ML1830-1BM
None	A D		Channel bracket, floor mount	7ML1830-1BN
6" ASME, 150 lb, flat faced 8" ASME, 150 lb, flat faced	E		Extended channel bracket, floor mount	7ML1830-1BP
DN 150, PN 10/16, Type A, flat faced DN 200, PN 10, Type A, flat faced	J K		Bridge channel bracket, floor mount (see Mounting Brackets on page 4/186 for more information)	7ML1830-1BQ
JIS10K 6B JIS10K 8B	N P		1" NPT locknut, plastic	7ML1830-1DS
(Note: Flange bolting patterns and facings dimensionally correspond to the applicable			1" BSPT locknut, plastic	7ML1830-1DR
ASME B16.5 or EN 1092-1, or JIS B 2220 standard.) Approvals			Easy Aimer 2, aluminum, NPT with $3/4$ " x 1" PVC coupling	7ML1830-1AQ
ATEX 2GD Ex mb IIC T4 Gb, Ex tb IIIC T135 °C Db; IECEx SIR 13.0009X Ex mb IIC T4 Gb, Ex tb IIIC T135 °C Db; FM Class I, Div. 2, Groups A, B, C, D;		3	Easy Aimer 2, aluminum with M20 adapter and 1" and 11/2" BSPT aluminum couplings	7ML1830-1AX
Class II, Div. 1, Groups E, F, G; Class III CSA Class I, Div. 1, Groups A, B, C, D, Class II,		4	Easy Aimer 304, NPT with 1" stainless steel coupling	7ML1830-1AU
Div. 1, Groups E, F, G, Class III 3) 1) Not available with flanged versions			Easy Aimer 304, with M20 adapter and 1" and $1\frac{1}{2}$ " BSPT 304 stainless steel couplings	7ML1830-1GN
 Available with flanged versions only 			Plastic adapter 1" BSP - 20 mm	7ML1830-1EA
3) Available with mounting options 0 2 only			Plastic adapter 1" NPT	7ML1930-1FX

Plastic adapter 1" NPT/M20

7ML1830-1EF

Continuous level measurement Ultrasonic transducers

EchoMax XPS

Selection and Ordering data	Article No.
EchoMax XPS-15F ultrasonic transducer High-frequency ultrasonic transducer designed for a wide variety of liquid and solid applications, for use with approved controllers. Includes integral temperature sensor. Measuring range: min. 0.45 m, max. 15 m	7ML1171-
Click on the Article No. for the online configura- tion in the PIA Life Cycle Portal.	
Mounting thread and facing 1" NPT [(Taper), ANSI/ASME B1.20.1]	1
Cable length 5 m (16.40 ft) 10 m (32.81 ft) 30 m (98.43 ft)	B C D
50 m (164.04 ft) 100 m (328.08 ft)	E F
Mounting flange, flush mount None 6" ASME, 150 lb, flat faced 8" ASME, 150 lb, flat faced (Note: Flange bolting patterns and facings dimensionally correspond to the applicable ASME B16.5, or EN 1092-1, or JIS B 2220 standard.)	A B C
Approvals FM Class I, Div. 1, Groups A, B, C, and D, Class II Div. 1, Groups E, F, and G, Class III	1
Selection and Ordering data	Order code
Further designs Please add "-Z" to Article No. and specify Order code(s).	
Stainless steel tag [69 x 50 mm (2.71 x 1.97 inch)]: Measuring point number/identification	Y15

Selection and Ordering data	Order code
Further designs Please add "-Z" to Article No. and specify Order code(s).	
Stainless steel tag [69 x 50 mm (2.71 x 1.97 inch)]: Measuring point number/ identification (max. 27 characters) specify in plain text	Y15
Operating Instructions	
All literature is available to download for free, in a range of languages, at http://www.siemens.com/processinstrumentation/documentation	
Accessories	Article No.
Tag, stainless steel with hole, 12×45 mm (0.47 x 1.77 inch), one text line for fastening on sensors	7ML1930-1BJ
Submergence shield kit	7ML1830-1BJ
Universal box bracket, mounting kit	7ML1830-1BK
Channel bracket, wall mount	7ML1830-1BL
Extended channel bracket, wall mount	7ML1830-1BM
Channel bracket, floor mount	7ML1830-1BN
Extended channel bracket, floor mount	7ML1830-1BP
Bridge channel bracket, floor mount (see Mounting Brackets on page 4/186 for more information)	7ML1830-1BQ
1" NPT locknut, plastic	7ML1830-1DS
Easy Aimer 2, aluminum, NPT with 3/4" x 1" PVC coupling	7ML1830-1AQ
Easy Aimer 304, NPT with 1" stainless steel coupling	7ML1830-1AU

Selection and Ordering data	Article No.
EchoMax XPS-30 ultrasonic transducer High-frequency ultrasonic transducer designed for a wide variety of liquid and solid applications, for use with approved controllers. Includes integral temperature sensor. 1½" universal thread compatible with 1½" NPT and R 1½" [(BSPT), EN 10226] Measuring range: min. 0.6 m (1.97 ft), max. 30 m (98.43 ft) 7 Click on the Article No. for the online configura- tion in the PIA Life Cycle Portal.	7ML1123-
Mounting thread and facing 1½" universal thread 1½" universal thread, foam facing 1) 1½" universal thread, PTFE facing 2)	0 1 2
Cable length 5 m (16.40 ft) 10 m (32.81 ft) 30 m (98.43 ft) 50 m (164.04 ft) 100 m (328.08 ft)	B C E F K
Mounting flange None 6" ASME, 150 lb, flat faced 8" ASME, 150 lb, flat faced DN 150, PN 10/16, Type A, flat faced DN 200, PN 10, Type A, flat faced	A D E J K
JIS10K 6B JIS10K 8B (Note: Flange bolting patterns and facings dimensionally correspond to the applicable ASME B16.5 or EN 1092-1, or JIS B 2220 standard.) Approvals ATEX 2G 1D Ex mb IIC T4 Gb, Ex ta IIIC T135 °C Da; IECEx SIR 13.0009X Ex mb IIC T4 Gb,	P

- 1) Not available with flanged versions
- 2) Available with flanged versions only

Continuous level measurement Ultrasonic transducers

EchoMax XPS

Selection and Ordering data	Order code
Further designs	
Please add "-Z" to Article No. and specify Order code(s).	
Stainless steel tag [69 x 50 mm (2.71 x 1.97 inch)]: measuring-point number/identification (max. 27 characters) specify in plain text	Y15
Operating Instructions	Article No.
Multi-language	A5E43390688
Note: The Operating Instructions should be ordered as a separate line item on the order.	
All literature is available to download for free, in a range of languages, at http://www.siemens.com/processinstrumentation/documentation	
Accessories	
Tag, stainless steel with hole, 12 x 45 mm (0.47 x 1.77 inch), one text line for fastening on sensors	7ML1930-1BJ
11/2" BSPT locknut, plastic	7ML1830-1DP
Easy Aimer 2, aluminum, NPT with 1½" galvanized coupling	7ML1830-1AN
Easy Aimer 304, NPT with 11/2" stainless steel coupling	7ML1830-1AT
Easy Aimer 2, aluminum with M20 adapter and 1" and 11/2" BSPT aluminum couplings	7ML1830-1AX
Easy Aimer 304, with M20 adapter and 1" and 1½" BSPT 304 stainless steel couplings	7ML1830-1GN
Adapter 11/2" BSP	7ML1830-1EB

Selection and Ordering data	Article No.
EchoMax XPS-30C ultrasonic transducer	7ML1155-
High-frequency ultrasonic transducer High-frequency ultrasonic transducer designed for a wide variety of liquid and solid applications, for use with approved controllers. Includes integral temperature sensor. 1½" universal thread compatible with 1½" NPT and R 1½" [(BSPT), EN 10226] Measuring range: min. 0.6 m (1.97 ft), max. 30 m (98.43 ft)	/MLT135-
Click on the Article No. for the online configura- tion in the PIA Life Cycle Portal.	
Mounting thread and facing	
1½" universal thread	0
1½" universal thread, foam facing ¹⁾	1
$1\frac{1}{2}$ " universal thread, PTFE facing ²⁾	2
Cable length	
5 m (16.40 ft)	В
10 m (32.81 ft)	С
30 m (98.43 ft)	E
50 m (164.04 ft)	F
100 m (328.08 ft)	K
Mounting flange	
None	A
6" ASME, 150 lb, flat faced	D
8" ASME, 150 lb, flat faced	E
DN 150, PN 10/16, Type A, flat faced	J
DN 200, PN 10, Type A, flat faced	K
JIS10K 6B	N
JIS10K 8B	P
(Note: Flange bolting patterns and facings dimensionally correspond to the applicable ASME B16.5 or EN 1092-1, or JIS B 2220 standard.)	
Approvals	
CSA, Class I, Div. 2, Groups A, B, C, D; Class II, Div. 1, Groups E, F, G; Class III	4

Selection and Ordering data	Order code
Further designs Please add "-Z" to Article No. and specify Order code(s).	
Stainless steel tag [69 mm x 50 mm (2.71 x 1.97 inch)]: Measuring-point number / identification (max. 27 characters) specify in plain text	Y15
Operating Instructions	Article No.
Multi-language	A5E43390688
Note: The Operating Instructions should be ordered as a separate line item on the order.	
All literature is available to download for free, in a range of languages, at http://www.siemens.com/processinstrumentation/documentation	
Accessories	
Easy Aimer 2, aluminum, NPT with 11/2" galvanized coupling	7ML1830-1AN
Easy Aimer 304, NPT with 11/2" stainless steel coupling	7ML1830-1AT
1½" BSPT locknut, plastic	7ML1830-1DP
Adapter 1½" BSP	7ML1830-1EB

¹⁾ Not available with flanged version

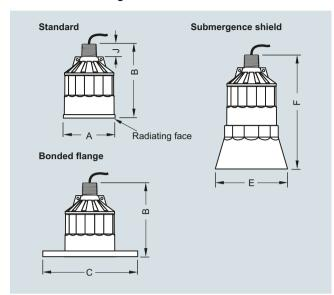
²⁾ Available for flanged versions only

White

Continuous level measurement Ultrasonic transducers

EchoMax XPS

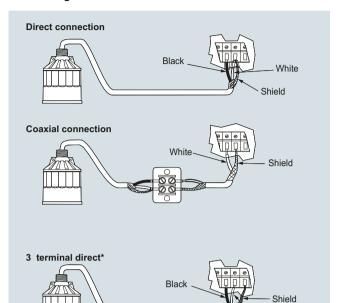
Dimensional drawings

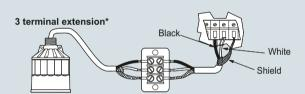


XPS ultrasonic transducer

Version					
Dimension	XPS-10	XPS-15	XPS-30		
A	88 mm (3.464 inch)	121 mm (4.764 inch)	175 mm (6.890 inch)		
В	122 mm (4.803 inch)	132 mm (5.197 inch)	198 mm (7.795 inch)		
С	According to ASM	According to ASME, DIN, and JIS			
E	124 mm (4.882 inch)	158 mm (6.220 inch)	n/a		
F	152 mm (5.984 inch)	198 mm (7.795 inch)	n/a		
J	28 mm (1.1 inch)	28 mm (1.1 inch)	28 mm (1.1 inch)		

Circuit diagrams





* For SITRANS LUT400, MultiRanger 100/200, HydroRanger 200

Mounting

Make particularly sure that the radiating face of the transducer is protected from damage. Mount the transducer so that it is above the maximum material level by at least the blanking value. On liquid applications, the transducer must be mounted so that the axis of transmission is perpendicular to the liquid surface. On solids applications, an Easy Aimer should be used to facilitate aiming the transducer. Consider the optional temperature sensor when mounting the transducer.

Interconnection

Do not route cable openly or near high voltage or current runs, contactors and SCR control drives. For optimum isolation against electrical noise, run cable separately in a grounded metal conduit. Seal all thread connections to prevent ingress of moisture.

XPS ultrasonic transducer connections