

XMTC

Panametrics Thermal Conductivity Binary Gas Transmitter

Applications

A thermal conductivity gas transmitter for use in the following industries and applications:

Metals industry

H₂ in N₂ atmosphere in metal heat-treating furnaces

Electric power industry

H₂ in cooling systems for generators

Petroleum industry

H₂ in hydrocarbon streams

Chemical industry

- H₂ in ammonia synthesis gas
- H, in methanol synthesis gas
- H_{2} in chlorine plants

Methane industry

• CO, in methane

Landfill/biogas industry

- CO₂ in biogas
- CH₄ in biogas

Gas production industry

Purity monitoring of argon, hydrogen, nitrogen and helium

Food Industry

CO₂ in fermentation processes

Features

- Ultra-stable glass-coated thermistors
- Single or dual gas push-button calibration
- PC interface package for digital output
- Type IP66/4X construction
- ATEX, IECEx, FM and CSA certified for Zone I and Division 1 hazardous areas

The microprocessor-based XMTC is a compact, rugged, online thermal conductivity transmitter that measures the concentration of binary gas mixtures including hydrogen, carbon dioxide, methane, helium and many others. The analyzer also combines computer enhanced signal measurement with fast-response software, real-time error detection and digital communication via an RS232 or RS485 interface.

Theory of operation

Two ultrastable, precision glass-coated thermistors are usedone in contact with the sample gas and the other in contact with the reference gas (such as air in a sealed chamber). The thermistors are mounted so that they are in close proximity to the stainless steel (or Hastelloy®) walls of the sample chamber. The entire transmitter is temperature-controlled, and the thermistors are heated to an elevated temperature in a constant-current Wheatstone bridge. The thermistors lose heat to the walls of the sample chamber at a rate that is proportional to the thermal conductivity of the gas surrounding them. Thus, each thermistor will reach a different equilibrium temperature. The temperature difference between the two thermistors is detected in the Wheatstone bridge, and the resulting bridge voltage is amplified and converted to a linear 4 to 20 mA output proportional to the concentration of one of the constituents of the binary or pseudo binary gas mixture.



Minimal calibration and service

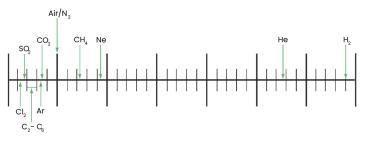
The XMTC is the most stable thermal conductivity analyzer on the market today. The rugged XMTC measuring cell resists contamination and remains insensitive to flow variations. Since the design uses no moving parts, the transmitter can easily withstand the shock, vibration and harsh environment found in many industrial applications. If the transmitter requires maintenance, its modular construction permits fast and easy servicing. Users can field-calibrate it quickly and replace the plug-in measuring cell with a precalibrated spare in minutes.

Sample system

A sample system is mandatory for use with the XMTC. The design of the sample system will depend on the conditions of the sample gas and the requirements of the application. In general, a sample system must deliver a clean, representative sample to the XMTC at a temperature, pressure and flow rate that are within acceptable limits. Standard XMTC sample conditions are: a temperature of less than 122°F (50°C) for a cell operating temperature of 131°F (55°C) with a flow rate of 0.5 SCFH (250 cc/min) at atmospheric pressure. A higher temperature option is available.

Panametrics offers sample systems for a wide variety of applications. For assistance in designing your own sample system, please consult our application engineering team.

Relative thermal conductivities of common cases



Gas	Formula	Chemical	Gas	Formula	Chemical
Acetylene	0.90	C_2H_2	Helium	5.53	He
Air	1.00	N_2/O_2	n-Heptane	0.58	C ₇ H ₁₆
Argon	0.67	Ar	n-Hexane	0.66	C ₆ H ₁₄
n-Butane	0.74	C ₄ H ₁₀	Hydrogen	6.80	H ₂
Carbon Dioxide	0.70	CO ₂	Methane	1.45	CH_4
Chlorine	0.34	Cl_2	Methyl Chloride	0.53	CH ₃ CI
Ethylene Alcohol	0.64	$C_2H_5OH_4$	Neon	1.84	Ne
Ethylene	0.98	C_2H_4	n-Pentane	0.70	C5H12
Ethylene Oxide	0.62	C_2H_40	Sulfur Dioxide	0.38	SO ₂
Freon-11	0.37	CCl ₃ F	Water Vapor	0.77	H ₂ 0

Note: Graph is relative thermal conductivity at 212°F (100°C)

Choosing the reference gas

The simple two-port version can be selected for measurement of zero-based gas mixtures using the sealed reference gas (air). There is a four-port version for improved performance using a specific flowing reference gas.

XMTC specifications

Performance

Accuracy: ±2% of span

Linearity: ±1% of span

Repeatability: ±0.5% of span

Zero Stability: ±0.5% of span per week

Span Stability: ±0.5% of span per week

Response Time: 20 seconds for 90% step change

Measurement Ranges

- 0% to 2%
- 0% to 5%
- 0% to 10%
- 0% to 25%
- 0% to 50%
- 0% to 100%
- 50% to 100%
- 80% to 100%
- 90% to 100%
- 95% to 100%
- 98% to 100%

Measurement Gases (Typical)

- H₂ in N₂, air, O₂ or CO₂
- He in N_2 or air
- CO_2 in N_2 or air
- SO₂ in air
- Argon in N₂ or air
- H₂/CO₂/air for hydrogen-cooled generators

Required Sample Flow Rate

0.1 to 4.0 SCFH (10 to 2,000 cc/min); 0.5 SCFH (250 cc/min) nominal

Required Flow Rate for Optional Reference Gas

0.01 to 4.0 SCFH (5 to 2,000 cc/min); 0.5 SCFH (250 cc/min) nominal

Functional

Analog Output

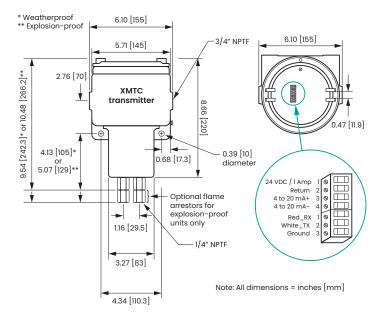
4 to 20 mA isolated, 800 Ω maximum load, field-programmable

Power

24 VDC ±2 VDC, 1.2 A maximum

Temperature

- Standard: 131°F (55°C)
- Optional: 158°F (70°C)



XMTC specifications

Physical

Sensor wetted materials

- Standard: 316 stainless steel, glass and Viton® O-rings
- Optional: Hastelloy C276 and Chemraz® O-rings

Dimensions

- Weatherproof unit (h x diameter): 9.53 x 5.71 in. (242 x 145 mm)
- Explosion-proof unit (h x diameter): 10.47 x 5.7 in. (266 x 145 mm)

Weight

• 9.5 lb (4.3 kg)

Connections

- 3/4 in NPTF (electrical conduit)
- 1/4 in NPTF (sample inlet/outlet and optional reference inlet/outlet)

Environmental

- Weatherproof: Class I Div. 1 Groups A, B, C & D Class II, III Div. 1 Groups E, F & G Tamb 65°C T5 Type 4X
- Flameproof: IECEX/ATEX
 II 2 G Ex d IIC T6 Gb
 IP66 -20°C < Tamb < +65°C
 All conduit entries 3/4" NPT
- CE: EMC 2004/108/EC

European compliance

Complies with EMC Directive 2004/108/EEC

NEC/CSA

- Class I, Div I, Groups A, B, C and D;
- Class II, Div I, Groups E, F and G;
- Class III; Enclosure Type 4X
- FM


Order and calibration information

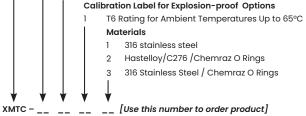
XMTC Thermal Conductivity Transmitter

- Measuring Cell Package
- 1 Weatherproof two port sealed reference CPVC cell
- 2 Explosion-proof two port sealed reference CPVC cell
- 3 Weatherproof, four-port, flowing reference gas, CPVC cell
- 4 Explosion-proof enclosure, four-port, flowing reference gas, CPVC cell
 - Weatherproof enclosure, two-port, sealed reference gas, FEP-coated aluminum cell
- 6 Explosion-proof, two-port, sealed reference gas, FEP-coated aluminum cell
- W No enclosure, two-port, sealed reference gas, FEP-coated aluminum cell (spare)
- X No enclosure, two-port, sealed reference CPVC cell (spare)
- No Enclosure, four port , sealed reference CPVC cell (spare)
- CE Compliance

5







XMTC Calibration Specifications

I	Cell Range							
	2	-	o 2%	8	0% to 100%			
	3	0% to 5% 0% to 10%		А	90% to 100%			
	4			В	80% to 100%			
	6	0% to	o 25%	С	50% to 100%			
	7	0% to 50%		D	98% to 100%			
	1			Е	95% to 100%			
				S	Special			
		Cali	bration G	ases				
	1	H_2 in N_2						
		2	CO ₂ in N ₂	2 (mini	mum range 0% to 20% CO ₂)			
		3	CO ₂ in ai	r (mini	(minimum range 0% to 20% CO_2)			
		4 He in N ₂						
		5	He in air					
		6	Calibrati	on for	on for hydrogen-cooled generators,			
			$H_2/CO_2/c$	air				
		7	CH ₄ in C	0 ₂ (mii	n range 0% to 10% CH ₄)			
		S	Other, please specify					
			Temperature Control Set Point					
			1 131°F (55°C), suitable for ambient temperatures					
			up to 122°F (50°C)					
		2 158°F (70°C), suitable for ambient tempera						
			up to 149°F (65°C)					
			S Spe	cial				
			Calibration Special					
			0	none				
			1	Ambi	ent temperature compensation			
			2	Spec	ial			
*	۲	۲	* *	_				
XMTC-Cal				[Use ti	his number to order product]			

Note: Binary or pseudobinary gas composition must total 100%.



panametrics.com